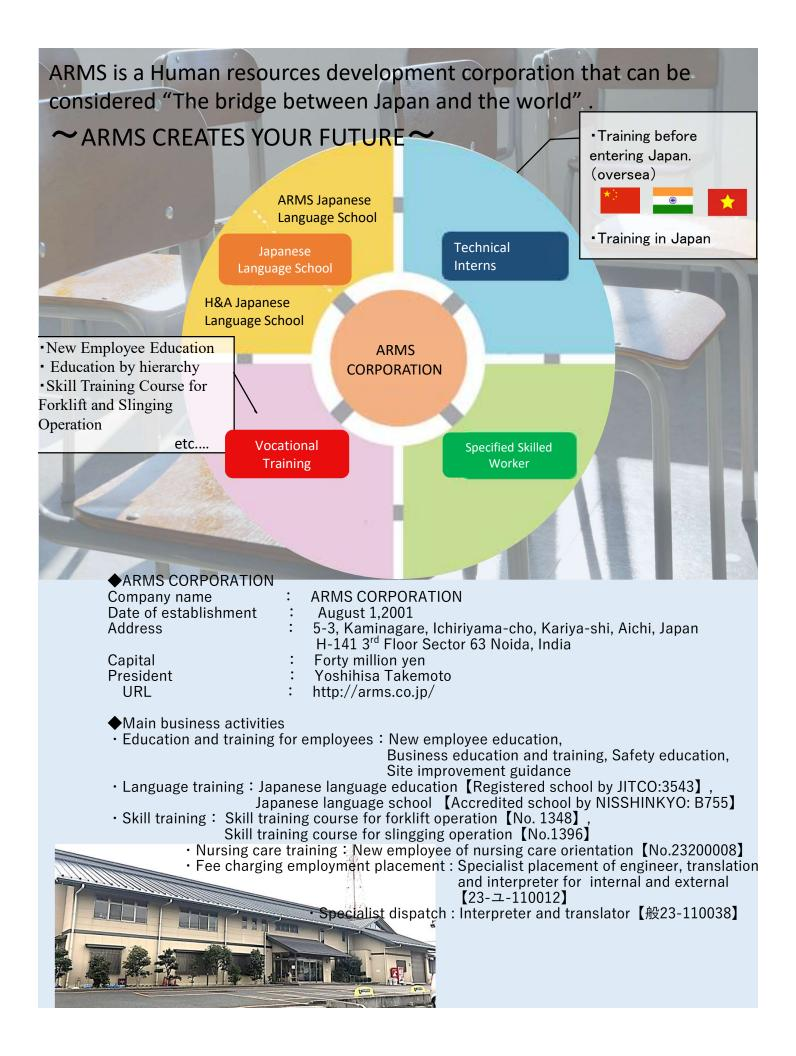
ARMS JAPANESE LANGUAGE SCHOOL H&A JAPANESE LANGUAGE SCHOOL

SCHOOL GUIDELINE





ARMS Japanese Language School was notified by the Justice Ministry, and accredited by Association for the Promotion of Japanese Language Education(NISSHINKYO)



Aichi, the Industrial, Historical & Cultural City

The middle of Japan – Aichi prefecture

Aichi is located right in the middle of Japan and it is very accessible place, located halfway between Tokyo and Osaka. It takes 1.5hours to go to Tokyo, and 1hour to Osaka by bullet train. Aichi is the economic center of Japan which leads Japanese economy in various industries. Also there are many famous companies including TOYOTA in the region which boost regional economy.



Cultural City Nagoya

The center of Aichi Nagoya

Nagoya is the third biggest cities in Japan. Living in Nagoya is easier because the cost of living is not as



high as Tokyo and Osaka. Nagoya is just the good balance between the convenience of city and pleasant environment.

Moreover, since many foreigners are living in this area, an extensive administrative support for foreigners is offerd .

Accumulated area of university and vocational school

There are about 90 universities and 100 vocational schools in Nagoya area. Therefore, you can have a large choice of them.



Historical city Chiryu

Historical city Chiryu

Chiryu city located in the central of Aichi prefecture, has been a thriving city of transportation for a long time. Now Nagoya railway with Nagoya line and Mikawa line are the key to traffic. Chiryu city is very convenient city because the price is not high and it

takes 10 minutes from Chiryu station to school,25 minutes to bound for Nagoya by train.



Tourist destination

You can visit not only the popular place for younger people, but also the places of scenic beauty and

historic interest. You will have many chances to get experiences of Japanese

culture.

ances apanese



Study Curriculum

Entrance course

Admission on Apr.

- 2 years course
- •1 years course %H&Aonly

Admission on Oct.

1.5 years course

School Introduction

For those who wants to study in advance

Sister school

ARMSJapanese Language school Scheduled to establish

a new course in April

Established at October,2010 Capacity 160 students Courses mainly aimed at advance to higher education

It is very convenient for both come to school as well as daily living cause of distance from Kanayamathe second station of Nagoya to school just takes 8 minutes by walk

₹460-0026

2-7-23 Iseyama, Nakaku, Iseyama, Nagoya city, Aichi Pref. TEL:052-324-7818 FAX:052-324-7822 Mail:nihongo@arms.co.jp Facebook: https://www.facebook.com/nihongo.arms.co.jp/

Study time

[Monday to Friday]

Morning shift		Afternoon shift		
1	9:00~9:50	1	13:00 ~ 13:50	
2	9:55 ~ 10:45	2	13:55 ~ 14:45	
3	10:55 ~ 11:45	3	14:55 ~ 15:45	
4	11:50 ~ 12:40	4	15:50 ~ 16:40	

For those who wants to <u>fine</u> a job

Sister

H&A Japanese Language school



Established at April,2019 Capacity 100students Courses mainly aimed at find a job.

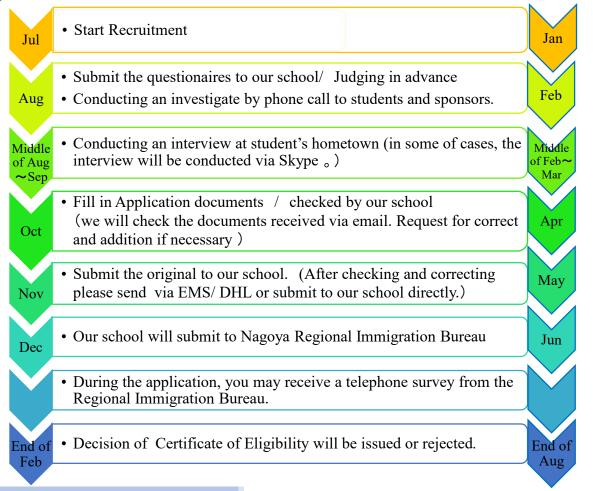
Large world top companies such as Toyota are located nearby so it becomes an advantage in employment.

〒472-0023 employment. 73 Nishi Nishimachi, Chiryu City, Aichi Pref. TEL:0566-95-0517 FAX: 0566-81-9008 Mail:nihongo2@arms.co.jp Facebook: https://www.facebook.com/nihongo2.arms.co.jp/

Schedule for Application of Admission

[April Session]

[October Session]



Schedule for enrollment

[April Session]

【 October Session 】



School events	
Apr. Enrollment ceremony Orientation Excursion	
May Practice examination for EJU Medical check up	Having a BBQ
Jun The first period midterm examination Practice examination for JLPT	
July Guidance for entering University Lecture by the police	
Aug. Lecture for entrance exam to University Education for disaster prevention	Excursion
Sep. The first period end-of-term examination	
Oct. Enrollment ceremony Orientation Excursion Practice examination for EJU	
Nov. Practice examination for JLPT	Lecture for rules in Japan by
Dec. The last period midterm examination Guidance for entering University Listening to	the Police
Jan. Lecture for entrance exam to University	E CONTRACTOR
Feb. Guidance for entering Universit	Education for disaster prevention
Mar. The last period end-of-term examination Graduation trip	
Graduation ceremony ceremony	

Courses after graduation

Advice on which school to try for



Through advance school events, special lectures, can choose you the school that fits yourself.

Your advance school will be supported by teachers.

◆ Main of colleges, Universities

UNIVERSITY

Aichi University Aichi Gakuin University Aichi University of Technology Aichi Bunkyo University Aichi Sangyo University Nagoya University Nagoya University of Economics Nagoya University of Commerce&Business Osaka University Graduate Schools [VOCATIONAL COLLEGE] O-HARA Gaigo&Bridal Beauty College Nagoya City University Nagoya Gakuin University Nagoya Sangyo University Nihon Fukushi University

Nanzan University Chukyo University Chubu University Seijoh University Mie University (Mie) Yokkaichi University (Mie) Josai University (Saitama) Japan University of Economics (Fukuoka)

Aichi Business College Akemi Bunka Fashion College **Iihara Fashion College** Ecole des Art Eclat

ELIC Business&Public Officer College Columbia Fashion College International College of Tourism Nagoya Management and Accounting College Nagoya Communication Arts College Nagoya Designer Gakuin Chukyo Gakuin University (Gifu)Nagoya Digital Technical College Nagoya College of Foreign Languages Nissan Automobile Technical College Tokyo International Business College Kobe Campus

Yokkaichi jouhou Gaigo Technical College

Route after graduation



Get a job

We offer support for you to find a job in Japan such as employment guidance and practice for interview.

Many Companies gather in Aichi Prefecture

Our aim is fulfilling and making all students' dream to achieve their goal.





Specified skilled worker

This is a new status of residence established in April.2019.

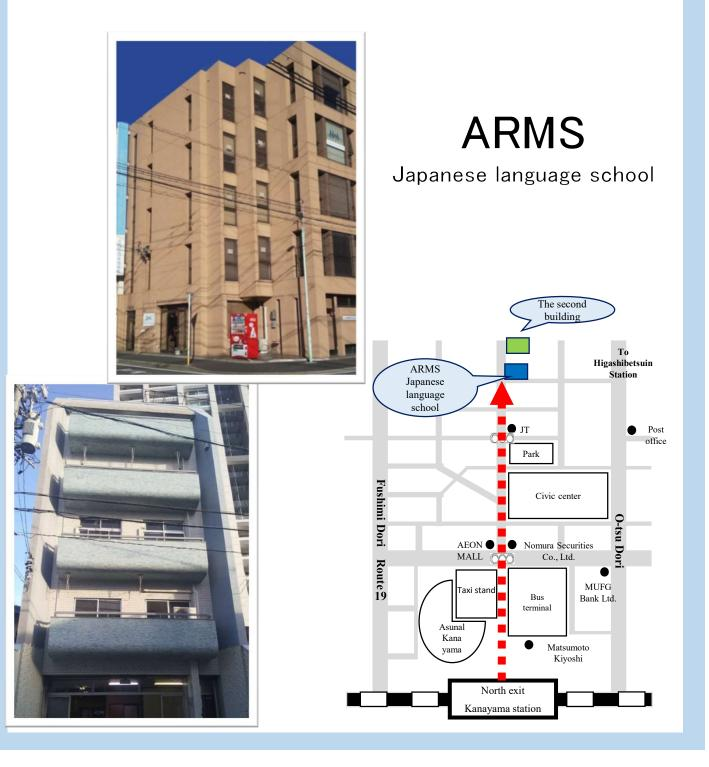
ARMS is certified as a "Registered support organization."

Our well experienced staffs will support for exam and apply for a visa.

ARMS Japanese Language School

Application Requirements

A new building is being prepared. The course for students who want to get a job will be start in April 2021



ARMS Japanese language school Application Requirements

1. Courses

Course	Admission Time	Capacity	
2 Years Course	April	1(0	
1.5 Year Course	October	160 people	

2. Eligible Candidates

The person who wants to go to technical college, university, Graduate school, etc.

The person who has a clear purpose of studying abroad and has basic academic ability to purchase Japanese higher education system.

The person whose family has a stable financial sponsor to study in Japan.

3. Condition • requirement for admission

The person who completes school education more than 12 years or completes a course to follow its basic of 12 years or more.

 \bigotimes Japanese language ability at the time of the original document submission

Passed one of the next Japanese language tests listed below (JLPT)N5 or over / BJT · JLRT more than 300marks /

NATTEST5 level or over / TOPJ初級A or over JPT more than 315 marks/ J-TEST F level or over EF level 250marks / J-CERT 準level or over JLCT(JCT1~5)

The person who studied more than 150 hours of Japanese Language at the time of the original document submission

The person who is expecting to enter Japan through an appropriate procedure.

The person who has a trustworthy guarantor or contact person

4. Application Period and Application Method

Application Period

2-Years Course (April Intake)/ Apply between August and early November of the previous year

1.5-Years Course (October Intake)/ Apply between February and early May of the same year

Application Method

(1) Sending the original documents directly to our school by ail mail in case of you are living outside of Japan.

(2) In case of sponsor is living inside Japan, directly submit to our school office.

5. Selection fee, tuition, other expenses

[2 years course]

Price inside the brackets includes tax.

		Selection Fee	Admission Fee	Tuition (The First Year)	Other Expenses*	Amount for the First Year _{(Paid Before} Admission)	Tuition (The Second Year)	Total Amount for 2 Years
	before tax	30,000円	50,000円	560,000円	60,000円	700,000円	280,000円	980,000円
Regular	in cludes tax.	(33,000円)	(55,000円)	(616,000円)	(66,000円)	(770,000円)	(308,000円)	(1,078,000円)
Scholarship	before tax	30,000円	50,000円	500,000円	60,000円	640,000円	250,000円	890,000円
Scholarship	in cludes tax.	(33,000円)	(55,000円)	(550,000円)	(66,000円)	(704,000円)	(275,000円)	(979,000円)

[1.5 years course]

		Selection Fee	Admission Fee	Tuition (The First Year)	Other Expenses*	Amount for the First Year _{(Paid Before} Admission)	Tuition (The Second Year)	Total Amount for 2 Years
Regular	before tax	30,000円	50,000円	560,000円	60,000円	700,000円	280,000円	980,000円
	in cludes tax.	(33,000円)	(55,000円)	(616,000円)	(66,000円)	(770,000円)	(308,000円)	(1,078,000円)
Scholarship	before tax	30,000円	50,000円	500,000円	60,000円	640,000円	250,000円	890,000円
	in cludes tax.	(33,000円)	(55,000円)	(550,000円)	(66,000円)	(704,000円)	(275,000円)	(979,000円)

*Scholarship student=Those who have already passed N4 or more of JLPT at the time of Admission Application Submission

* Other Expenses = Textbooks, Insurance, Medical Check up, Excursion, Extracurricular Activities, etc.

* An additional fee is required for list below:

- 1 Bicycle Insurance : 2,000JPY /year
- 2. Japanese Language Proficiency Test (JLPT) : 2 times/year 5,500JPY / time
- 3. Examination for Japanese University Admission for International Students (EJU) : 2 times/year 14,040JPY / time

Notices :

①Even if the Certificate of Eligibility (COE) is rejected, the selection fee need to be completed.

(2) After tuition fees and other fees has been transferred, selection fee and admission fee can not be refunded to you for any reason.

③In case of visa rejection from Japanese Embassy, tuition fees and other expenses that you have already paid will be refunded. However, in that case, we require you to show us the certificate of visa refusal.

(4) After you are qualified for a study visa before entering in Japan, if it becomes difficult for you to enroll for any reasons, tuition fees as well as the other expenses will be refunded. However, in that case, the certificate of visa cancelation is required.

(5) In case of a student leaving school for any kind of reason in the first half year of the course, tuition and other expenses will not be refunded. It also applied to those who change the status of visa in the first half year.

(6) In case of a student leaving school for any reason caused by himself/herself in the middle of the semester, the tuition as well as the other expenses will not be refunded. If the next semester's tuition has been already paid, it will be refunded. In that case we will start refund procedure either after confirming that a student surely turned back to his/her home country, or already changed the status of visa if he/she remain in Japan.

	Bank name :	THE OKAZAKI SHINKIN BANK(1552)	Bank address:	〒 472-0023
	Branch name :	CHIRYU BRANCH(022)		14-1 NISHI NISHIMACHI, CHIRYU CITY , AICHI PREF.
Bank for transfer	Account number:	9108621	Phone number:	(0566)-81-0300
	Name of beneficiary :	アームス(力) ARMS Co.		

*Transfer charge will be paid by transferrer

H&A Japanese Language School

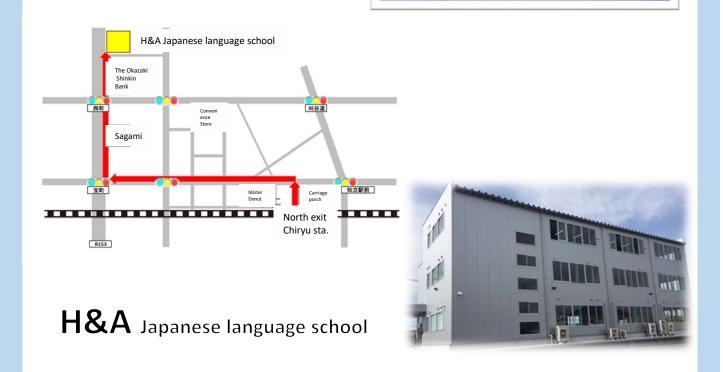
Application Requirements

Student dormitory perfection Good location! 10 minutes walk to school from Chiryu station.





With household appliances and furniture ! You can move in right on the day you arrive Japan



H&A Japanese language school Application Requirements

1. Courses

Course	Admission Time	Capacity
General 2-Years Course	April	
General 1.5-Years Course	October	100 people
General 1-Year Course	April	

2. Eligible Candidates

■ The person who desires to find a job in Japan

The person who wants to go to technical college, university, Graduate school, etc.

■ The person who has a clear purpose of studying abroad and has basic academic ability to purchase Japanese higher education system.

The person whose family has a stable financial sponsor to study in Japan.

3. Condition • requirement for admission

General 2-Years Course 1.5-Years Course

- The person who completes school education more than 12 years or completes a course to follow its basic of 12 years or more.
- Japanese language ability at the time of the original document submission.

Passed one of next Japanese language tests listed below (JLPT)N5 or over / BJT·JLRT more than 300marks /

NATTEST5 level or over / TOPJ初級A or over JPT more than 315 marks/ J-TEST F level or over EF level 250marks / J-CERT 準level or over JLCT(JCT1~5)

• The person who studied more than 150 hours of Japanese Language at the time of the original document submission

• The person who are expecting to enter Japan through an appropriate procedure.

• The person who has a trustworthy guarantor or contact person.

General 1-Year Course

• The person who completes school education more than 12 years or completes a course to follow its basic of 12 years or more.

• The person who had passed the Japanese Language Proficiency Test (JLPT) N3 or over at the time of the original document submission or get the same level of Japanese Language skill.

- The person who is expecting to enter Japan through an appropriate procedure.
- The person who has a trustworthy guarantor or contact person.
- 4. Application Period and Application Method
- Application Period

2-Years Course (April Intake)/ Apply between August and early November of the previous year

- 1.5-Years Course (October Intake)/ Apply between February and early May of the same year
- Application Method

(1) Sending the original documents directly to our school by ail mail in case of you are living outside of Japan.

(2) In case of sponsor is living inside Japan, directly submit to our school office.

5. Selection fee, tuition, other expenses

[General 2 years course]

Price inside the brackets includes tax

		Selection Fee	Admission Fee	Tuition (The First Year)	Other Expenses*	Amount for the First Year (Paid Before Admission)	Tuition (The Second Year)	Total Amount for 2 Years
	before tax	30,000円	50,000円	560,000円	60,000円	700,000円	280,000円	980,000円
Regular	includes tax.	(33,000円)	(55,000円)	(616,000円)	(66,000円)	(770,000円)	(308,000円)	(1,078,000円)
Scholarship	before tax	30,000円	50,000円	500,000円	60,000円	640,000円	250,000円	890,000円
	includes tax.	(33,000円)	(55,000円)	(550,000円)	(66,000円)	(704,000円)	(275,000円)	(979,000円)

【General 1.5 years course】

Price inside the brackets includes tax

		Selection Fee	Admission Fee	Tuition (The First Year)	Other Expenses*	Amount for the First Year _{(Paid Before} Admission)	Tuition (The Second Year)	Total Amount for 2 Years
Regular	before tax	30,000円	50,000円	560,000円	60,000円	700,000円	280,000円	980,000円
Regular	in cludes tax.	(33,000円)	(55,000円)	(616,000円)	(66,000円)	(770,000円)	(308,000円)	(1,078,000円)
Scholarship	before tax	30,000円	50,000円	500,000円	60,000円	640,000円	250,000円	890,000円
Scholarship	includes tax.	(33,000円)	(55,000円)	(550,000円)	(66,000円)	(704,000円)	(275,000円)	(979,000円)

*Scholarship student=Those who have already passed N4 or more of JLPT at the time of Admission Application Submission

【 General 1year course 】

Price inside the brackets includes tax

		Selection Fee	Admission Fee	Tuition (For 1 year)	Other Expenses*	Total Amount for 1Year
	before tax	30,000円	50,000円	560,000円	50,000円	690,000円
Regular	in clu des tax.	(33,000円)	(55,000円)	(616,000円)	(55,000円)	(759,000円)

* Other Expenses = Textbooks, Insurance, Medical Check up, Excursion, Extracurricular Activities, etc.

* An additional fee is required for list below:

- 1. Japanese Language Proficiency Test (JLPT) : 2 times/year 5,500JPY / time
- 2. Examination for Japanese University Admission for International Students (EJU) : 2 times/year 14,040JPY / time

Notices :

(DEven if the Certificate of Eligibility (COE) is rejected, the selection fee need to be completed.

(2) After tuition fees and other fees has been transferred, selection fee and admission fee can not be refunded to you for any reason.

③In case of visa rejection from Japanese Embassy, tuition fees and other expenses that you have already paid will be refunded. However, in that case, we require you to show us the certificate of visa refusal.

(4) After you are qualified for a study visa before entering in Japan, if it becomes difficult for you to enroll for any reasons, tuition fees as well as the other expenses will be refunded. However, in that case, the certificate of visa cancelation is required.

(5) In case of a student leaving school for any kind of reason in the first half year of the course, tuition and other expenses will not be refunded. It also applied to those who change the status of visa in the first half year.

(6) In case of a student leaving school for any reason caused by himself/herself in the middle of the semester, the tuition as well as the other expenses will not be refunded. If the next semester's tuition has been already paid, it will be refunded. In that case we will start refund procedure either after confirming that a student surely turned back to his/her home country, or already changed the status of visa if he/she remain in Japan.

	Bank name :	THE OKAZAKI SHINKIN BANK(1552)	Bank address:	〒472-0023
	Branch name :	CHIRYU BRANCH(022)		14-1 NISHI NISHIMACHI, CHIRYU CITY , AICHI PREF.
Bank for transfer	Account number:	9108613	Phone number:	(0566)-81-0300
	Name of beneficiary :	アームス(カ) ARMS Co.		

*Transfer charge will be paid by transferrer